



- Attendees will gain skills in using data to inform instructional approaches, track student data, and address target areas; ensuring their teaching aligns with individual needs and student goals.
- Attendees will learn how to establish supportive professional learning networks and leave equipped to create collaborative structures that enhance teacher development
- Attendees will collaborate and strategize on effective ways to motivate staff and students to consistently follow school expectations.





Team Introduction

Team Members

Kayla Bozada	Life Skills
Erin Murray	3rd Grade
Tanya Declue	Special Education
Daviann Phye	4th Grade
Claire De Me llo	4th Grade
Elisa Duncan	Counselor
Dawn Kingston	Instructional Coach
Grace Fox	5th Grade
Kim Jobe	Literacy Coach
Taylor Woodcock	Special Education
Samantha Todisman	Assistant Principal




Why PBIS?







Staff Needs




Staff expressed frustration with:

- Consistency with expectations for staff and students.
- Consistency with consequences
- Student Behaviors







Take this time to think about which school members will be essential for this first phase?

Here are some things to think about:

- You need a team that will serve as a representation of your school and be the voice for your students
- Staff members that share the vision, mission, and values to help the team meet the expectations and changes you hope to see in your school
- Staff members who have a positive outlook and can encourage others to implement your PBIS program with fidelity!

Take 5 minutes and brainstorm who you want on your team!

Start outlining your program!

It's important to think about the change you would like to see as a result of implementing PBIS!

Ask yourself these questions:

- What change do you want to see as a school?
 - In your students?
 - In your colleagues?
 - In yourself?
- If you could change one thing about your school, what would it be?

Wave a magic wand and what would you wish for?

• This will help you determine the areas that your program can target!



Take some time and outline what changes you hope to see at your school?

(Take 5 minutes and talk with your team)



Vision, Mission, and Values



Vision

To create a learning environment that encourages active engagement and learning, positive social interaction and self motivation.

- Take care of ourselves and each other
- Take care of our school and our world
- For the success of our students.
- So that students become productive members of society/ community

Mission

Through the implementation of Positive Behavioral Interventions and Supports (PBIS), we will create and sustain a positive learning environment in which all students can succeed academically, socially, and emotionally, by teaching, modeling, and recognizing positive behaviors and providing proactive support for all students.



Values

• Be RESPECTFUL

• Be RESPONSIBLE

• Be SAFE





- 1. Involve teachers in the planning process
- 2. Demonstrate practical benefits- make it relevant
- 3. Build trust and respect- transparency, professional
- 4. Address concerns proactively- anticipate challenges
- 5. Provide training and support- PD, Bootcamp


Artifacts

Matrix


Encouragement system

Social Skill Lessons

Discouragement system



Communication





Matrix




THE BULLDOG WAY



BE RESPECTFUL+BE RESPONSIBLE+BE SAFE

	1	Г	-		-	-		
<u>EXPECTATION</u>	HALLWAY	<u>Cafeteria</u>	<u>Restroom</u>	PLAYGROUND	<u>Classroom</u>	<u>BUS</u>	<u>TECHNOLOGY</u>	<u>ASSEMBLY</u>
Voice Level	0-1	0-2	0-1	0-5	0-3	0-1	0	0-1
	Keep All Hands Feet & Other Objects To Yourself (KAHFOOTY)							
Be Respectful	Be attentive and listen to all directions Follow directions	Use good manners Say please and thank you. Only eat your food.	Help keep facility clean Wait your turn Allow for privacy	Include others Take turns Use kind words Listen to the teachers	Listen to the teacher or speaker Accept help Follow directions Use kind words	Follow driver and bus aid directions Use kind, appropriate words Keep the bus clean	Be a good cyber citizen Use school appropriate language in messages and emails Only use your account	Listen to the speaker Applaud the speaker when appropriate
Be Responsible	Be in the hall only with permission Return to class promptly Walk directly to your destination	Throw trash in the bins when dismissed Clean up your area Get all utensils and condiments before sitting down	Always flush Return to class promptly Put trash in trash cans. Use supplies responsibly Report concerns to an adult.	Play by the rules Line up quietly when the told Return playground equipment	Put things away Take care of school and personal property. Have materials ready to go	Stay seated until the driver stops at your stop Keep items in your backpack and gather all belongings before exiting the bus Report major problems to the driver at an appropriate time.	Device should be fully charged Handle device with care Report any issues immediately	Raise your hand when appropriate.
Be Safe	Walk on the green line on the right side of the hallway.	Stay seated until dismissed Walk in the cafeteria	Wash hands Use bathroom correctly	Use equipment as instructed Play carefully	Sit correctly Use materials appropriately	Stay seated the entire ride Seat to seat, back to back Keep all items and body in the bus	Keep personal information to yourself. Carry device with two hands Food and drinks are not allowed by device.	Sit in the assigned area with teacher





Think Abouts!



- Identify three to five core behavioral values for the school
- Think about all the locations in the school where expected behaviors are needed
- Determine in detail what the expectation is!
- Use positive language







Examples

w lichtopics

nsibility : warmen

R Pock register.

· deleve in powell.

Hitude



Hallway

Restroom

Assembly

Prepare

Set a good example
 During clear have a pass.

• Throw truck in receptode • Eur time wisely

· Goop hands and feet to yourself

Act Responsible

Follow directions
 Bold doors for others

• follow directions from adults

. Ester and exit quietly

Hey by the rules
 levite others to play

Work and Play Safe

Walk feee forward

Xeep to the right
 Xeep hallways dear and clean

Report problems to an adult
 Valk at all times

Keep water in sink

• Enter and exit quirfy • Walk at all times • Stay in designated area

• Stay in designated area • Report problems to an adult

Valk to and from hulding

Show Respect

Keep bands and feet to self
 Stay quiet - deases are in progress

Respect privacy
 Use kind words and actions

• fiyes and ears on speaker Participate
 Use appropriate applicate

• Take turns • The kind words and actions

the appinent and supplies properly.



CHO				
	Respect	Ownership	Acceptance	Responsible
Hallway	Knop bands and fact to self Stay quiet – cheans one in progress	Go death to your destination Set a good example During class have a pass	Follow directions Hold doors for others	Flak lees locused Eesy to the right Eesy hollways clear and clean
Restroom	Respect privaty the land worth and actions the operposent and supplies properly	Threw trads in recoptacle Use time wisely	Not your turn Go, fleds, wash	Fligh hords Report problems to an adult Flight at all times Easy water in tank
Assembly	Eyes and east on speaker Participate the appropriate applicate	Keep hands and feet to powerff Sit up proprietely	Follow directions from adults. Enter and milt quietly	Ester and exit spirity Walk at all times Stay in designated area
Playground	Teles turns. The kind words and actions.	Use up when you are called Set a good example Use equipment appropriately	Hey by the rain. Invite others to play.	Step in designated area Report problems to an odobt Walk to and from holding
Cafeteria	Respect other's spear We kind work and actions	Louve a documble, their and floor	Sit with feet under table Use an indoor voice Robe your hand for help	Follow de scions from adults Folk et allitimes Ent only your food
Library	Talks care of books and equipment Empact others trying to read and liness	Sing on test: Nu things away in their proper place Return materials on time	Be quiet Use time windy	Fillow distriction from adults Walk at all times
Classroom	** The classon materials oppropriately ** Walk at all times: ** Koop bends, first and objects to yourself	Complete your work Organize	Be rough to liners I by your best Ony on test Porticipate Participate	Pey attention to your tee dies Follow instructions the kind words and actions folios your bond to speek
₽ Bus	Stay scotal foot forward Watch for troff's when eatering feeling Keep books and feet to yourself	Unition to box driver Ne-esting or disking Kaup track of your belongings	Keep your bodgank closed Report problems to edult	Ecop note down Die kind weets and actions Lither for your day Enmember your but, number

	Playground	Line up when you one solled Set a good example Due equipment appropriately
at l	Nau	• Lauve a clean table, dear and floor

* Drainbooks

yearing and gots

Accepted;

ropoit packledus

Accordade region

poddoox

* York is Nan-Clinical

the section party

word quarkful


	The	Wild	cat V	Vay	• I seve a clean table, do	\$ P	St with feet under table But an induce value Raine your head for help Raine your head for help	follow disactions from adults while at all times Set only your found	Singect other's space Use kind words and actions
4	Classrooms and Specials	Hallways and Countries Areas	Nance	Cafateria	Behroom	Maggrou	Be quiet But time wholy	follow disastions from adults Walk at all times	Take tase of books and optigment Rangect others trying to road and learn
espect	Entire year based Whole body Rocke and their or yearway	Guel touth wising for hands and form norm	* there set to be possed. * they voting	Tuelds volue Nick year year Pollow dynazione	Tisside make Viside pring-lamb Nillion Constitute Allian parama	* You turn * Share equip	Be mody to lean. Toy your heat Shey on test Participate Participate	Use decoran materials appropriately Walk at all times Koop boods, feel and objects to yourself	Pay offention to your tender follow instruction: Use kind words and actions Rakes your hand to speek
wnership	Purtarquire Newton Newton Newton Newton Newton Newton Newton Newton	Bills to been emidded yearly committee and	Andrew delicaries Andrew pill have realize.	Changeyor sits	Clean op your fraise Dual the infini Walk your Speak	Deport for to deport Application	Knep yoor backpork ebased Report problem: to soloh Letten to bee deliver	Sitey sected fees forward Whitch for its He when entering feeling Keep bands and feet to yourself	Komp-notes down the kind words and articles. Gates for your stap Remember your loct number
.v.	A market and	A delication of the last	A resident to	4 - 2 - 2 - 2		* 5-1-6-3			

texpolsy

* toward m

* Actionally


Import prob



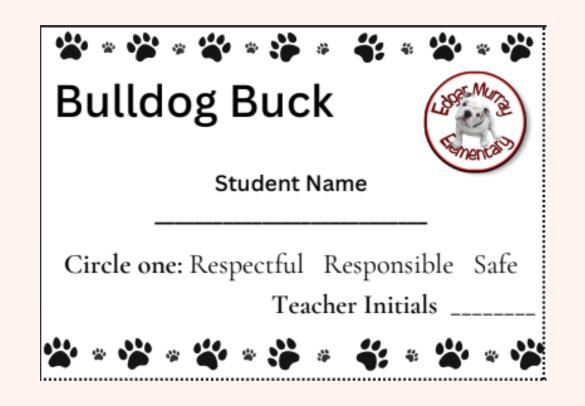


















Bulldog Store




















Discuss with your team what kind of reward system to you think you could have.



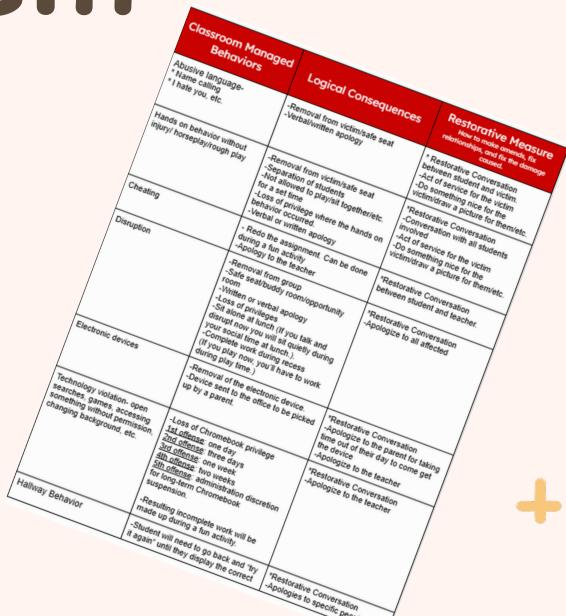




Discouragement System



	Arnaged Behaviors	
Abusive language- name calling, idiot, Thittely etc.first, offense use of a curse word Minor threats- raising fists, charging - no intent of harm Technology violation- open searches, games, accessing something without permission, changing background, etc. Property Damage- breaking pencils, ripping up papers, breaking items, writing on desk etc. Hands-on/Horseplay/Rough Play- no injury Cheating- copying off someone, using resources without permission Disruption- getting up out of seat, blurting, main noises, etc. Electronic devices- having a tablet, phone, calling, texting, gaming, music. Insubordination- being defiant, refusing to directions, refusing to do work, etc. Disrespect- talking back, walking away from teacher without permission, etc.	Harassment- gender specific hatred, racial slurs, etc. I follow Eloping- running from a designated area, running out of school building, hiding at recess to avoid out of school building, hiding at recess to avoid coming inside, hiding in the building, etc. Possession of a weapon- gun, knife, box cutter razor blades, hammers, screwdrivers, lighters, razor blades, switchblade, pocket knife, etc. Possession of a Vape, Cigarettes, or Tobar product Possession of drugs	cco
Hallway behavior- not following the hallway behavior- not following the hall behavior and the hall behavior an	etin boards	
and student work, yelling, order and student work, stuffed animals, Police	Skemon cards. Use of a weapon Theft- stealing property from student, teachers to be a standard to be a stan	er, or
etc. out of backpack	name Their stee	





Social Skill Lessons























01

First Objective



Second Objective




Third Objective

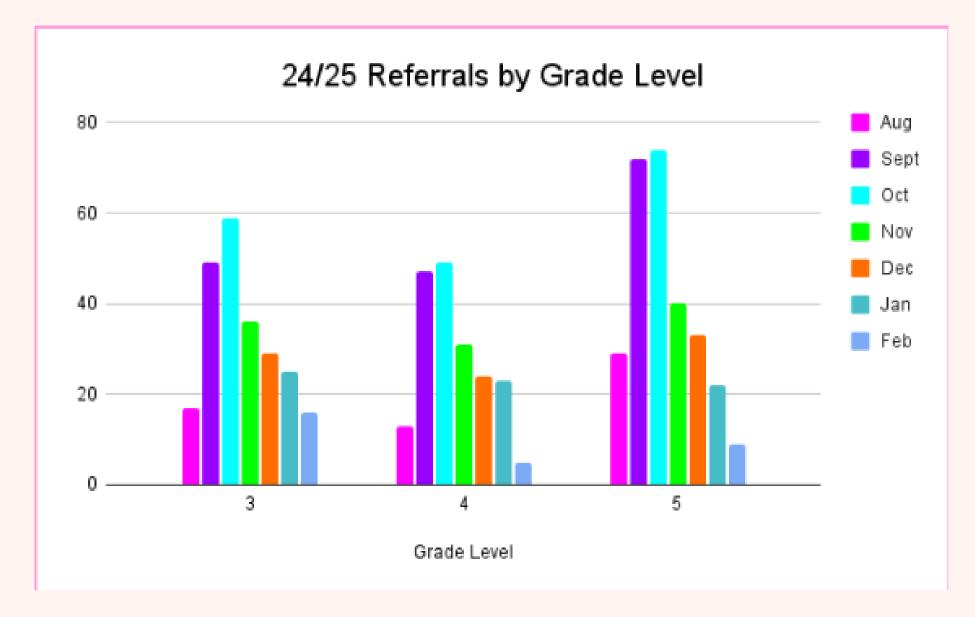
Identify and address student behavioral needs

Track the
effectiveness of the
PBIS Intervention

Adjust PBIS Plans and make new lessons once we look over data




Data Analysis Drives our Lesson Instruction each month!













Consider how your team will track data.

• Weekly?

Who on your team will

Monthly?

track and present the data?

Does your schools student information system pull the data for you?






Communication



- Teacher surveys
- Bulldog Way Parent Newsletter
- Bulldog Way Teacher Newsletter











Great Job so Far!

Teachers, you have done an AMAZING job!
Attached to this newsletter is weekly lessons for the month of September. These lessons review our Bulldog Expectations.

Upcoming Lessons:

Aug 19-Aug 23:
Introduction
Aug 26- Aug 30:
Playground Review
Sep 2 - Sep 6: Bathroom
Review
Sep 9-13: Cafeteria Review
Sep 16-20 Hallway Review
Sep 23 - Sep 27:
Insubordination



Bulldog Bucks!

The Bulldog Bucks are taking off! Please continue recognizing students' good behavior. Be sure to remind your students that they are responsible for the tickets they collect.


Reminders:

- Discuss with your students where they can keep the tickets they collect.
- Remind students they will spend them at the office store at the end of each quarter.
- Students do not share, trade, borrow, or steal others' Bulldog Bucks.










Conclusions.

Conclusion 1

Having the data driven instruction has been very important to see major and minors decrease.

Conclusion 2

Teachers and students have mentions that they have enjoyed the lessons.




PAWSative Pack

AFTER SCHOOL CLUB

We are excited to offer the Bulldog PAWSitive
Pack club to 4th and 5th grade Edgar Murray
Elementary students this year! The Bulldog Way is
a set of school wide expectations with the purpose
of creating a safe and positive school environment.
The club helps foster the PAWSitive school
environment.







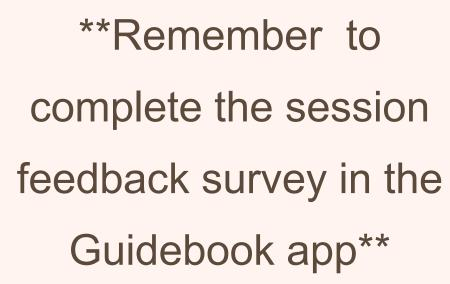
Thank You!

How To Contact us:


Edgar Murray Elementary 1044 High School Dr. St. Clair Mo. 63077 636-629-3500

Email

stodisman@ stcmo.org
kjobe@stcmo.org
cdemello@stcmo.org







Resource Page

