

Engaging
Stakeholders
in SWPBS

#### TODAY'S SESSION OUTCOMES

Attendees will identify strategies for giving a variety of stakeholders voice in their school's Tier 1 SW-PBS systems and leave this session with ready to implement ideas for for increasing buy-in and participation among students, staff, administrators, and community members.

## WHO ARE WE? WARRENSBURG MIDDLE SCHOOL

- × Located 60 miles east of Kansas City
- × Home of the University of Central Missouri
- × Near Whiteman AirForce Base



## WHO ARE WE? WARRENSBURG MIDDLE SCHOOL

- × 2018 PBIS Bronze Level School
- × 800 students grades 6-8
- × 35%Free/Reduced Lunch
- × 57 Certified Staff
- × 2 Administrators
- × 2 Counselors
- × 1Social Worker





## HOW TO PLAY:

Step 1: Partner up(Yes, you may have to talk to a complete stranger. You can do this. Even if it is difficult. Even if you don't want to.)

Step 2: Stand face to face. (One partner with their back to the screen.)

## HOW TO PLAY:

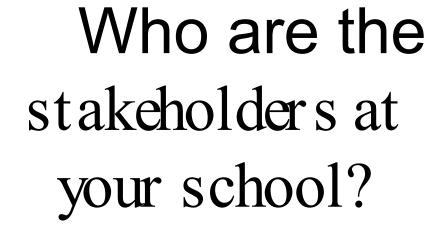
Step 3: Partners facing the screen, try to get your partner to guess all of the words displayed without saying any part of the word in under a minute.

Step 4: Sit down with your partner when you complete the list.

Lake June Margaritaville Summer Vacation Warrensburg Water Slide

4:1 Ratio Function of Behavior Reinforcer Stakeholder Community Engagement

What are
"stakeholders"
anyway? And why do
they need a "voice"?





#### WHO ARE THE STAKEHOLDERS FOR YOUR SCHOOL?

Teachers Students Community Members

Administrators Parents Society At Large?

Other Staff



#### TODAY'S FOCUS: 3 MAIN STAKEHOLDER GROUPS

#### **Students**



Staff



#### Community





## Why do students need a voice in our PBIS Systems?

- Buy- in (expectations and lessons)
- Choosing appropriate reinforcers
- Analyzing data






Student run school store.











## WMS PBIS Tic-Tac-Toe

Pick three in a row to show and tell your guest about PBIS here at WMS. Have your guest sign off for each completed task and then turn it in to the Tiger Shack to earn 5 Tiger Paws!

EXPLAIN AND SHOW OFF THE TIGER SHACK TO YOUR GUEST.	Tell your guest about your favorite Life 101 or Character ED lesson this year.	Explain and show your guest a Hallway Expectations poster.
SHOW YOUR GUEST WHERE THEY CAN FILL OUT A TEACHER SHOUT OUT IN THE ENTRYWAY.	Tell your guest about a time you received a Tiger Paw this year. What was it for?	Explain to your guest what Positive Referrals are.
Explain and show your guest a Classroom Expectations poster.	Show your guest how you follow arrival expectations when you get to school.	Show your guest the Bullying Prevention Unity Tree we created and explain what the leaves represent.

A BLACK-OUT (FILLED CARD) WILL ALSO ENTER YOU INTO A DRAWING FOR A \$5 ZAXBY'S GIFT CARD.

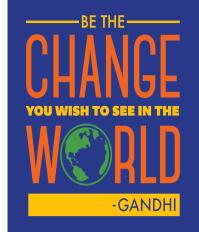
## Tic Tac toe



#### SERVICE LEARNING



Magic Me
Senior Citizen
Buddy Program



## **Navigators**



Student PBIS Team

## Peer Helpers



Student Ambassadors

## FINE ARTS FESTIVAL

MARCH 14TH, 2019



Donate to help buy and train a new police dog the Warrensburg Police Department. All the









#### CHARACTER EDUCATION DAY

- \* Topics: Team Building, Suicide Prevention, Anti-Bullying, Internet Safety, and Inspiring Stories
- × Service learning students create presentations
- × End of the day survey data







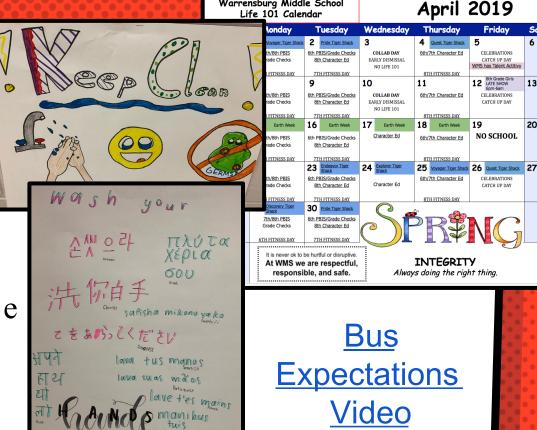


#### CHARACTER ED SURVEY DATA

- Y Ibelieve WMS administration and stafftake bullying seriously - 75%
- X It is important to take time to discuss the topics we discussed today.- 87%
- We should have Character Ed Day every year.82%
- X I know and trust at least one adult at WMS who I car turn to if I need help for me or someone else. 84%

#### LESSONS AND VIDEOS

- Weekly PBIS and Character Ed Lessons taught during Life 101 (homeroom).
- Students contribute to writing Lessons and Life 101 classes create videos to model expectations.



Warrensburg Middle School

Saturday

## **ASSEMBLIES**

Stu-Co and Service Learning Students Minute to Win It games



Positive Referrals
Tiger Shack drawings
Fundraiser incentives



## Stop and Chat

Turn and talk to a neighbor . . . What is one way your school could add more student voice to your PBIS systems next year?



## Why does staff need a voice in

our PBIS Systems?

- Buy- in (expéctations and lessons)
- × Choosing appropriate reinforcers
- × Correctly analyzing data
- × What's working/What's not?
- × Open lines of communication
- × Showing appreciation

#### SW-PBS TEAM

#### **Team Representatives**

 Reps from Grade Level Teams, Encore, and Special Services, Administrator, Instructional, and Behavior Coach

#### Sub Committees

× Assemblies, Student Recognition, Lessons, Community Outreach, Staff Recognition, Fundraising/Donations, Displays

PBIS Spotlight



## DATA

## SAS- Self Assessment Survey

High priority for improvement = Goals for following school year

<u>School Safety Survey</u> - Helps us assess our building safety needs

<u>Behavior Tracker Data</u> - Staffinputs minor student behaviors into shared spreadsheet for analysis

#### RECOGNIZE AND CELEBRATE

- × Positive Referrals
- × Shout Out Board
- X Quarterly "Pick You Ups"



#### RECOGNIZE AND CELEBRATE

- × Teacher Thursday
- Employee of the Month
- Celebrations at every meeting
- × Lucky Ducks



## INNOVATION DAY

- × Last collaboration day of the year.
- × Achance to relax, have fun, celebrate, and debrief on the successes year, as well as identify areas for improvement.
- × Low stress environment for "open talk".



Open Talk:

# Innovation Day

## Stop and Chat

Turn and talk to a neighbor . . . What is one way your school could add more teacher voice to your PBIS systems next year?



# Why does the community need

- a voice in our PBS Systems?
- Common interest of teaching our students to be respectful, responsible, and safe citizens.
- Our students are their future employees.
- × FREE STUFF!

### DAIRY QUEEN

- × Walkable from the middle school
- × Early-Out 'hangout"
- Manager heard about PBIS and wanted to partner with us
- × Created a matrix
- × Working on lessons and videos
- × Communicating with parents
- DQ Tiger Paw and gift card drawing



#### Dairy Queen Expectations 💋



	WMS Students Will:							
Go Safely	-Walk in and around the storeKeep hands, feet, and all other objects to yourselfMaintain personal space for you and other customers.							
Show Respect	-Use appropriate language and voice volume. -Be polite to each other, DQ employees, and other customers. -Use restrooms quickly and for intended purposes.							
Be Responsible	-Pay for all itemsClean up after yourselfKeep belongings with you.							

### **COMMUNITY CENTER**

- × Walkable from the middle school
- × Early-out hangout
- Wanted to create common expectations/language to help their staff be consistent
- × Working on lessons/videos
- × Communicated expectations to parents



### Warrensburg Parks and Recreation Behavior Expectations



	T dinb di 1600	Community	Community	Community Center Indoor	Community Center & Nassif	Community	y and a necessir	Nassif Aquatic
	All Settings	Center Gym	Center Track	Pool	Locker Rooms	Center Lobby	All Parks	Center
Go Safely	- Use kind words (No foul language) - Keep hands, feet, and all other objects to yourself	shoving - Keep basketballs on the court	- Abide by track rules - Keep items off of the track - Stay off of the railing	- Put all personal items in a locker and secure with a lock - Walk at all times - Refrain from diving and horseplay (stay off of others).	- Report any problems to staff - Use benches for sitting	- One person per chair - Keep belongings organized and out of the way	- Report potential dangers to park staff (fallen trees, illegal/improper activities, etc.)	- Refrain from horseplay or fighting - Walk at all times - Only dive in designated diving areas
Show Respect	- Allow adults to be in charge and follow directions the 1st time - Respect others' and WPR property - Follow WPR dress code	- Show good sportsmanship - Leave others' property alone	- Stay off of equipment - Be aware of other track users	- Listen to lifeguards - Be considerate of other pool patrons	- Leave others' property alone - Bring lost items to front desk - Give others privacy	- Be considerate of other patrons - Use appropriate language	- Bring lost items to front desk at the Community Center - Do not damage or vandalize parks or park property	wear wrist band - Listen to the
Be Responsible	- Check in to the facility and wear proper wristband - Use appropriate voice level	- Turn all borrowed equipment to the front desk - Pick up after yourself - Keep food/drink out of the gym	- Let runners pass you - Stay on inside if walking - Wear proper attire	- Wear proper swim attire - Watch your surroundings - Keep food/drink out of the pool area	- Keep electronics put away - Take all your belongings with you when you leave	- Pick up trash - Leave the area as you found it - Speak at an appropriate level	- Leave no trace (pick up after yourself)	- Wear proper swim attire - Keep track of personal belongings and take them with you when you leave

## OTHER RESTAURANTS









## UNIVERSITY OF CENTRAL MISSOURI

- × Merchandise
- × Field Trips
- × Presenters





# UCM FIELD TRIP









### **LOCAL BANKS**

- × Don't be afraid to ask!
- × 2 of our local banks have been some of our biggest supporters.





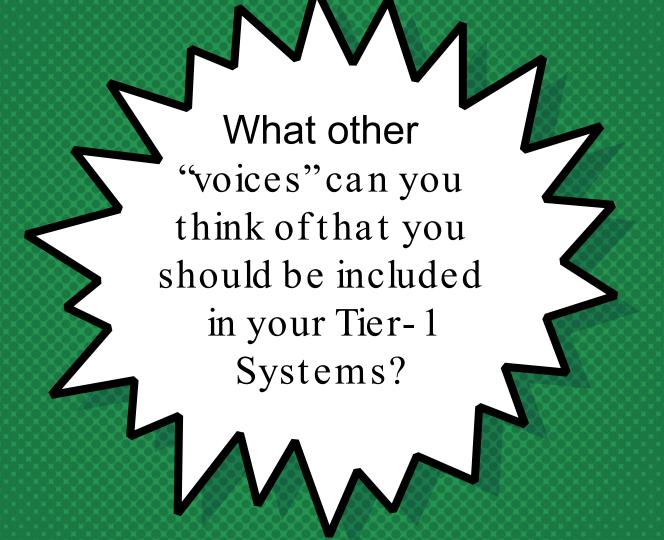
## PTO

- × Parent-Teacher Organization
- × Teacher reps keep parents updated on our PBIS systems
- × PTO provides monetary donations and Tigers gear for Tiger Shack

# Stop and Chat

Turn and talk to a neighbor . . . What is one way your school could add more community voice to your PBIS systems next year?







https://bit.ly/2VshCpY







# Shared folder

Scan this QR code to access a shared folder of documents referenced in this presentation.

Just "make a copy" of items you'd like to use so you can edit them to fit your needs.

Or use this URL: https://goo.gl/4C8fKL

### Jim Elliott

Principal jelliott@warrensburgr6.org

### **Amanda Sommer**

Behavior Intervention Coach asommer@warrensburgr6.org