Free MO SW-PBS Universal Data Collection Tools



ssouri

LEMENTARY & SECONDARY

UCATION



MU Center for SW-PBS College of Education University of Missouri OSEP Center on Positive Behavioral Intervention Support

Free MO SW-PBS Universal Data Collection Tools

For School-wide data collection and decision making



At the end of this session, you will...

- Know the purposes of the MO SW-PBS Tier 1 Data Tools
- Know how to access MO SW-PBS Tier 1 data tools
- We have a basic understanding of how to enter data into each of the MO SW-PBS Tier 1 Data Tools
- Evaluate the options and select the tool(s) that best serve your school's needs



Handouts

- HO1: MO SW-PBS Tier 1 Data Tool Assessment Sheet
- HO2: Big 5 Generator Tally Sheet
- HO3: Big 5 Generator Tally Sheet (with data)
- HO4: Data Collection Tool ODR Packet
- HO5: EC Data Collection Tool ODR Packet

About the Wireless...

- Please disconnect all but one device
- Share a device
- The google doc electronic notes is also a word document in your handout packet (HO1)
- Practice with excel



Start with the "Why"

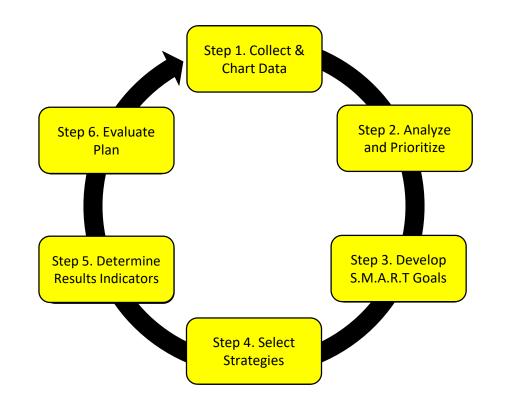
- To create a safe and orderly learning environment for *all* our students.
- To ensure positive academic and behavioral outcomes for *all* of our students
- To establish cycles of continuous improvement



To do this, we must...

- Identify challenging behaviors and context
- Select and implement school-wide is rven on hat address the cause of the problem
- Monitor and adjugation

DBDM



Based on Leadership and Learning Center Data Team/Decision Making for Results Data-Based Decision Making Process

MO SW-PBS Data Tools

Tier 1: School/program wide

- Big-5 Generator
- Data Collection Tool
- EC Data Collection Tool



Tier 2 Targeted/Tier 3 Intensive

- Advanced Tier Spreadsheet (Classic)
- ATS for Google Sheets (Classic)
- Advanced Tier Spreadsheet (Segments)
- ATS for Google Sheets (Segments)
- Behavior Intervention Plan-Intervention Tracker (BIP-IT)

Access MO SW-PBS Data Tools



Electronic Notes

- This is an interactive presentation
- You will be assessing the tools as you go
- You may use the Google doc, or the HO1 Word Doc
- Enter Pros and Cons of each tool in the appropriate box
- Stay logged in and enter notes as you think of them



Find the Right Tool!

Tool	Pros	Cons				
Big-5 Generator	 Free Easy to use Provides summary of Big-5 Data Disaggregates by month 	 Requires tally sheet Does not allow deeper analysis Does not provide data summaries for individual students 				

The Big

Generator

			erator_2016-2017(8-22-2016) - Excel			- 10	
Aste Format Painter	ut Formulas Data Review View ・10 ・ A A ・ 10 ・ A A 日本 日本 日	PWrap Text	Conditional Format as Formatting - Table -	stes .	Ensert Delete Format Cells	toSum * Ar P	ordon &
829 · J [· J β							
A B	C D E	F G H I	ј к	L M	N O P	Q R	S
14 15 16	School Name:						
17 Month/ Year:	Choose month from dro	a down	Enter year				
Number of Students E 20 2016/2017	nrolled						
22 23 2015/2016							
5 2014/2015 6 7 2013/2014							
28 29 2012/2013							
30 31 32 33 34 35 36 37 38 39 40							
33 34 35							
37 38 39							
\$1							
eady	ay Behavior Location Time	perday Generator Print Monthly	Print Cumulative Trianglet	Graph 🕀		·	1
Search the web and Windo	ws D	9 🚺 🖬 🥥	🛤 🕝 😰 💴			<u>∧ // (</u> 4) <mark>(</mark>	▶ 📮 1. 5/
) 🗈 📴 🗐 🧶	🛤 😌 🛐 🗵				

Big 5 Generator Tally Sheet

Behavior Data

2016-2017

2010 2017												
	August	September	October	November	December	January	February	March	April	May	June	YEAR
Inappro. Lang												
Aggression/Fight	1											
Disrespect												
Lying												
Harass												
Disruption												
Tardy												
Skip												
Prop Damage	1											
Forgery/Theft												
Dress												
Tech												
Inappro. Affect.												
Out Bounds												
Gang Display												
Tobacco												
Alcohol												
Drugs												
Combust												
Bomb												
Arson												
Weapons												
Other												
Unknown												
Total												

HO2

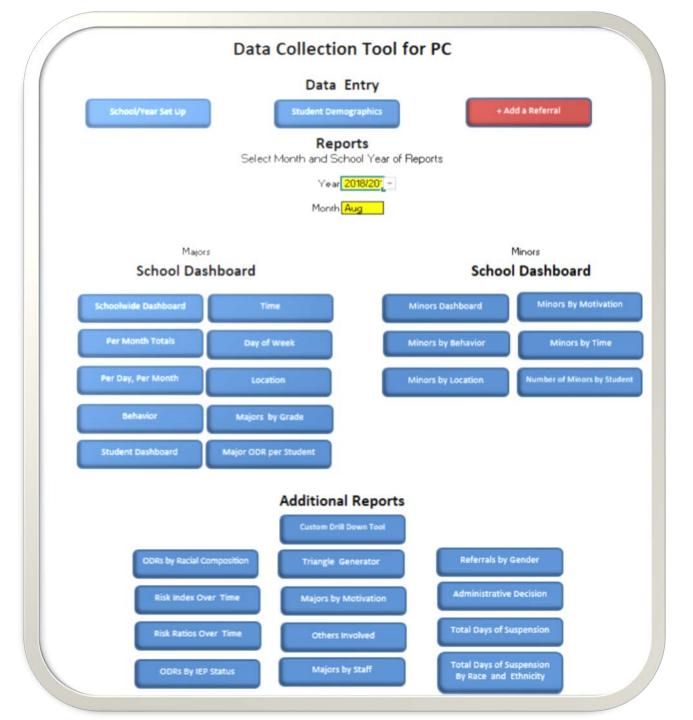
Practice

- You will need...
 - HO3 Big-5 Generator-Practice sheet
 - Big 5 Generator
- Assignment (10 minutes)
 - Enter data for School Set Up Page
 - Enter two months of data
 - Set Monthly charts for August and September



The Data Collection Tool





Practice

- You will need...
 - HO4 DCT ODR Practice Packet
 - Data Collection Tool
- Assignment (10 minutes)
 - Enter data for School Set Up Page
 - Enter data for student demographics
 - Enter 3-5 ODRs
 - Pull up Fred H. on the student dashboard



EC Data Collection Tool

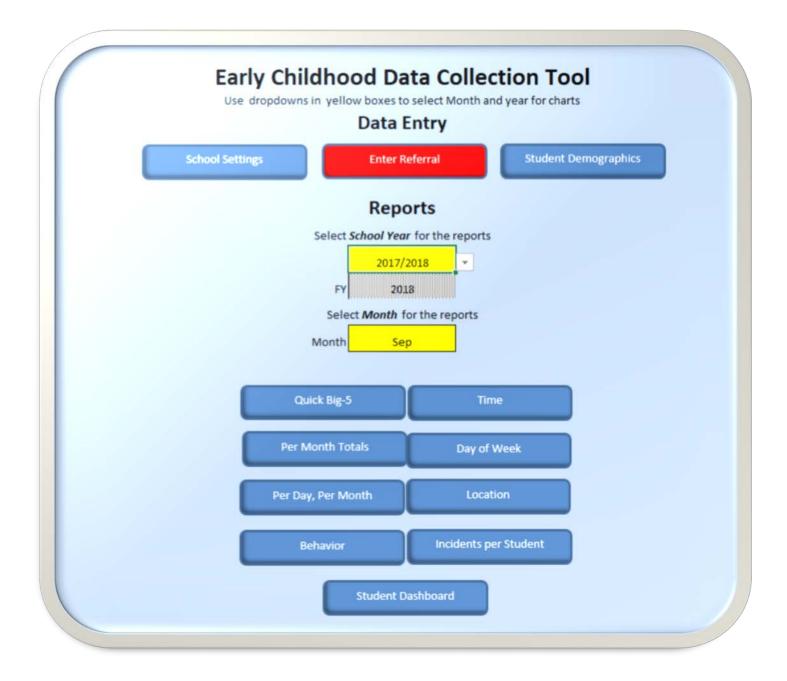
Program specific



EC Data Collection Tool

- Monitors context by "Routines"
- Behaviors specific to EC Settings
- Monitors by intensity
- Monitors triggers
- Staff Response
- EC Specific Administrative Decisions
- No Minor Data Collection





Practice

- You will need...
 - HO5 EC Data Packet
 - EC Data Collection Tool
- Assignment (10 minutes)
 - Set up your school
 - Enter 3-8 Incident Reports



What are your next steps?



Questions?!?

Dr. Gordon Way wayg@Missouri.edu

