REGROUP, REVISE, REVAMP...

THE JOURNEY OF REGENERATING PBIS FOR LONGEVITY

Lake Road Elementary
Poplar Bluff R-1 School District

Demographics

- Administrator 1
- Teaching staff 21
- Support Staff 11
- Students served 190
 - White 62%
 - Black 22%
 - Hispanic 2%
 - Indian 1%
 - Asian 0%
 - Multirace 13%
 - Free/Reduced 89%
 - **IEP - 27%**

Student Outcomes

- Average Daily Attendance95%
- 90/90 Percent 89%
- ODRs 2016-2017
 - **97% 0-1 ODRs**
 - 2% 2-5 ODRs



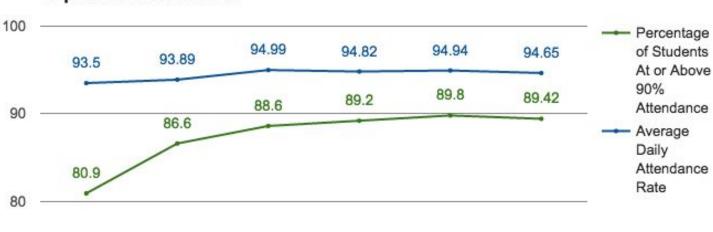






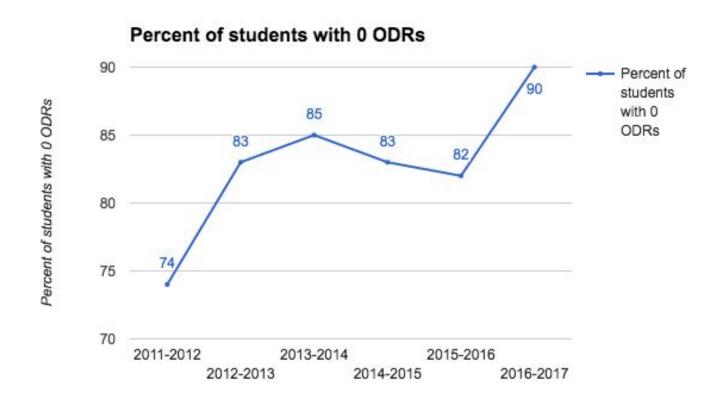
DATA OVER THE YEARS - ATTENDANCE

Improved Attendance

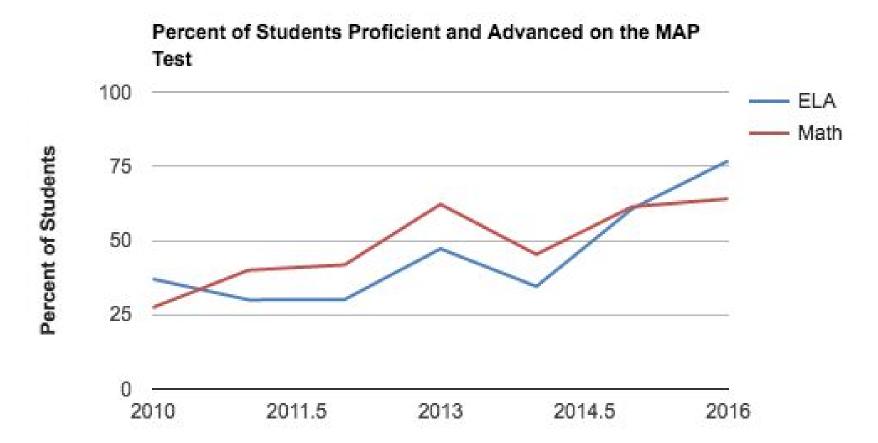




DATA OVER THE YEARS - DISCIPLINE



DATA - ACADEMICS



LAKE ROAD ELEMENTARY

- 2011-2012 Initial training year: 367 ODRs
- 2012-2013 Fully implemented tier 1: 181 ODRs
- 2013-2014 Began tier 1 advanced and tier 2
 - training: 148 ODRs
- 2014-2015 Tier 2 Advanced: 176 ODRs
- 2015-2016 Tier 3 training: 171 ODRs

REGROUP, REVISE, REVAMP Summer 2016...


- * Matrix
- * Celebrations
- * Incentives
- * Consequences
- * Minor referral process
- * Major/Minor Definitions
- * Teacher incentive

THE PLAN

- Invited everyone to attend (Voluntary)
- Day 1
 - ½ day everyone (AM)
 - Poster Activity
 - Matrix Dot Process
 - Began Tuning Protocol Proposals
 - ½ day SW-PBS Leadership Team (PM)
 - Finalized matrix
 - Discussed areas of need
- Day 2
 - ½ day everyone (AM)
 - That Helped Poster
 - Tuning Protocol (Presentations)
 - ½ day SW-PBS Leadership Team (PM)
 - Finalized all decisions



DAY 1 - GETTING IT OUT THERE







DAY 1 - MATRIX POSTERS • Changes At least 3 dots = change Additions Additions At least 3 dots = address

Deletions ✓ 1 dot = address


	All Settings	Special Events and Assemblies	Classroom	Hallways	Cafeteria	Bathrooms	Playground	Bus	Track
<u>R</u> espectful	-Use a respectful tone of voice -Control your actions	-Sit on bottom and face forward with hands in your lap -Use audience manners	Take care of classroom materials	-Voice level 0 -Face forward when walking -Hold the door open for the person behind you.	-Eat only your food and raise your hand if you want the extra food available	Give people privacy and knock on the door before entering	-Line up immediately when the bell rings -Enter and exit the building at a voice level 0	-When talking use a level 1 or 2 voice	-When the bell rings, run to finish your lap and line up
<u>O</u> utstanding	Students are considered outstanding when they meet or exceed expectations in all settings!								
<u>C</u> ooperative	-Listen and follow directions -Be honest -Dispose of unwanted fruit in trash -Give best effort	-See All Settings	-Participate and use voice level 1 or 2 when working with a partner or a group -Be ready to learn -Complete your work -Be on time for school each day	-See all settings	-Pick up your trash and any trash left behind -Get all needed items when first going through the line -Put unwanted, unopened prepackaged food in the middle of the table	-Voice level 0 -Use one pump of soap and two paper towels	-Share equipment -Take turns -Quickly return equipment to the equipment cart	-See all settings	-Keep moving forward at a quick pace -Move to the right to allow space for students to pass
<u>K</u> ind	-Be a bucketfiller -Help another person if needed	-See All Settings	-Share classroom materials and supplies	-Line up on the blue tiles while waiting for your turn at the water fountain and the bathroom	-See all settings	-See all settings	-Allow others to join your game	-See all settings	-See all settings
<u>S</u> afe	-Ask permission to leave -Keep hands feet and objects to yourself	-Wait for arrival and dismissal signal	-Use classroom tools the way they are intended -Back to back, seat to seat, and all chair legs on the floor -Use flexible seating appropriately	-Walk -Stay to the right, in a single file line facing forward and watch for opening doorsObserve stopping points -Go straight to cafeteria upon arriving at school in the mornings	-Walk -Voice level 0 in line -Voice level 0 at the table during breakfast -Voice level 1-2 at the table during lunch -Sit with your feet on the floor, bottom on the bench, and body facing the table	-Keep feet on the floor -Wash hands -Keep water in sink -Put towels in trash	-Use equipment for intended purpose -Participate in teacher approved games only -Stay in approved areas/boundaries -Keep rocks on the ground	-Back to back -Seat to seat	-Keep feet on track surface

DAY 1

- Teams spend 45 minutes to crest Presentations of the proposals will be made proposal for the identif:
 - using the tuning protocol tomorrow. . VIIS
 - consequences
 - Today's areas of need:

DAY 2 AM

- Approximately 15 minutes
- Revisit throughout the day



TUNING PROTOCOL

- 1. Present ideas (10 minutes)
- Yes or no questions (5 minutes)
- 3. Warm feedback (10 minutes)
- 4. Cool feedback (5 minutes)
 - a. I wonder if...
 - b. Have you thought about...
- 5. Feedback question answers (5 minutes)
- 6. Reflections and discussions
 - a. Presenter (2 minutes)
 - b. Responders (2 minutes)



FOLLOWING THE TUNING PROTOCOL

- Time given to teams to discuss all proposals
- Each team came to consensus on one plan
- Team leaders presented to leadership team

REVISIT



REGROUP, REVISE, REVAMP...



LAKE ROAD REVAMPED



TEACHER TUNNEL



LAKE ROAD REVAMPED





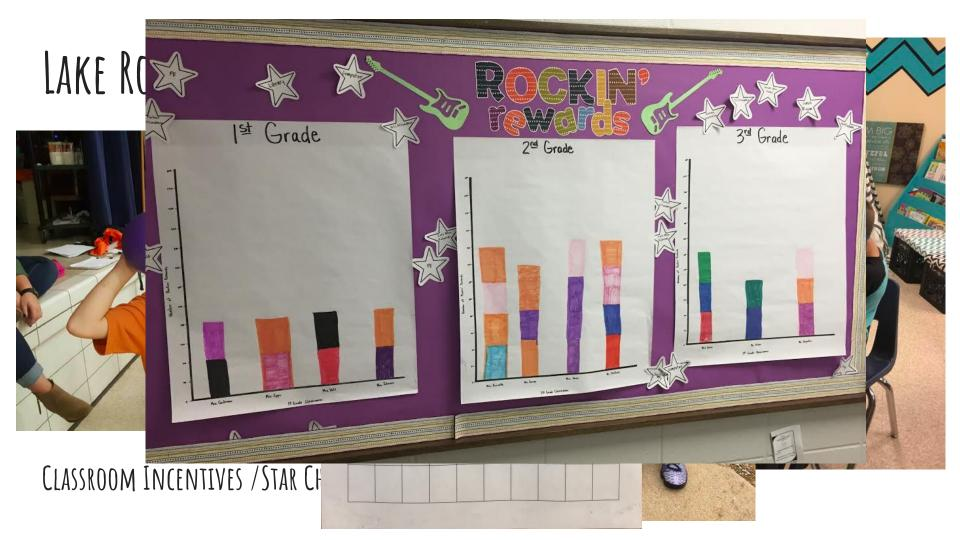
WEEKLY AWARDS

X Reports












LAKE ROAD REVAMPED











LAKE ROAD REVAM



SCHOOL SPIRIT





2016-2017: 40 ODRS

QUESTIONS?